#### Capacitive switch







CHS<sub>1</sub>

CHS2

See below:

## **Approvals and Compliances**

## **Description**

- Capacitive switch
- Perfect sensitivity
- Multicolor illumination
- Standard Sensitivity for glass thickness of up to 2mm
- Quick and easy installation behind non-conductive materials (glass, plastic, wood,...)

## **Unique Selling Proposition**

- Allows free design, invisible installation
- Fully potted for harshest conditions
- Small mounting depth
- Easy and hygienic cleaning

## **Characteristics**

- Water tolerant
- Illumination area
- Wearless, no moving parts
- Wiping tolerant / Easy to clean
- 3M Adhesive transfer tape 468MP

#### Other versions on request

- CHS2 / CHS3 without illumination
- Sensitivity adjustments for other materials and thicknesses
- Switching type latching

## Weblinks

pdf data sheet, html datasheet, General Product Information, CAD-Drawings, Product News, Detailed request for product

## **Technical Data**

Electrical Data	
Supply Voltage	5 - 28 VDC
Current Consumption all LEDs	adjustable by the customer
Reverse Polarity Protection	Yes
Short Circuit Protection	Yes
- Lifetime	> 100 million actuations
·	·

Mechanical Data	
Actuation Type	capacitive
Actuating Force	none
Climatical Data	
Operating Temperature	-40 to 85 °C
Storage Temperature	-40 to 85 °C

### **Approvals and Compliances**

Detailed information on product approvals, code requirements, usage instructions and detailed test conditions can be looked up in Details about Approvals

SCHURTER products are designed for use in industrial environments. They have approvals from independent testing bodies according to national and international standards. Products with specific characteristics and requirements such as required in the automotive sector according to IATF 16949, medical technology according to ISO 13485 or in the aerospace industry can be offered exclusively with customer-specific, individual agreements by SCHURTER.

## **Application standards**

Application standards where the product can be used

Organization Design Standard Description Designed for applications acc. IEC/UL 62368-1 Audio/video, information and communication technology equipment - Part **IEC** 1: Safety requirements

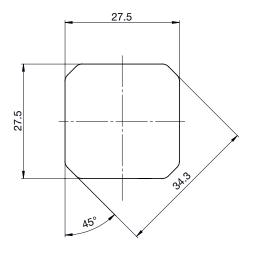
# Compliances

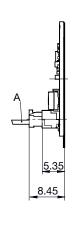
The product complies with following Guide Lines

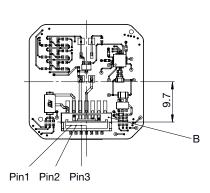
Identification	Details	Initiator	Description
C€	CE declaration of conformity	SCHURTER AG	The CE marking declares that the product complies with the applicable requirements laid down in the harmonisation of Community legislation on its affixing in accordance with EU Regulation 765/2008.
UK CA	UKCA declaration of conformity	SCHURTER AG	The UKCA marking declares that the product complies with the applicable requirements laid down in the British Amendment of Regulation (EC) 765/2008.
ROHS	RoHS	SCHURTER AG	Directive RoHS 2011/65/EU, Amendment (EU) 2015/863
REACH	REACH	SCHURTER AG	On 1 June 2007, Regulation (EC) No 1907/2006 on the Registration, Evaluation, Authorization and Restriction of Chemicals 1 (abbreviated as "REACH") entered into force.

# Dimension [mm]

CHS1

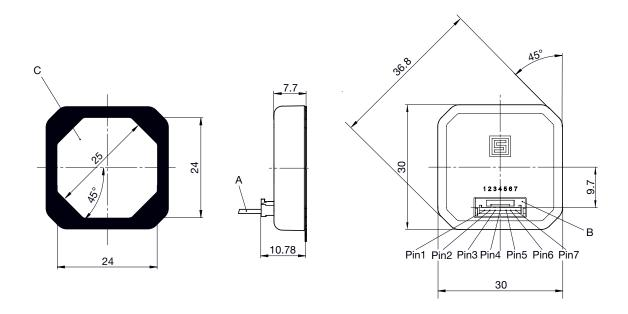






Stranded

A: B: Suitable for connector JST GHR-07V-S CHS2

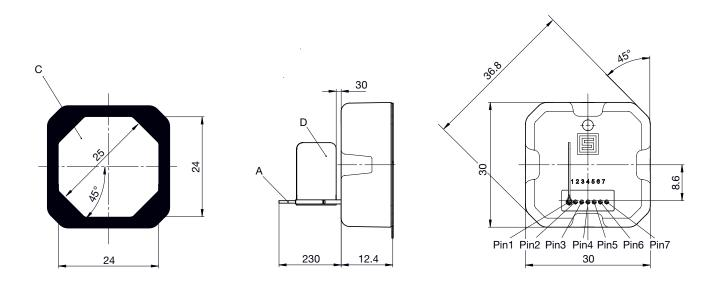


A: Stranded

Suitable for connector JST GHR-07V-S B:

C: Illumination area

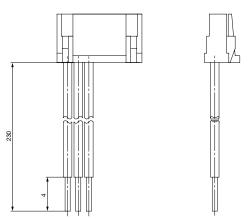
CHS3



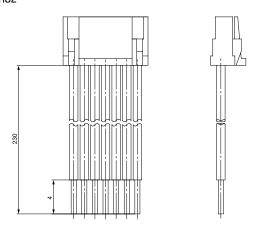
A: Stranded C: Illumination area

Label D:

# Accessories Cable CHS1

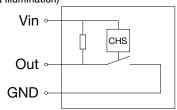


# Accessories Cable CHS2



# **Diagrams**

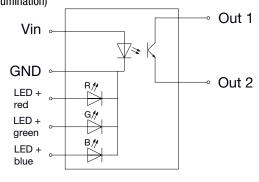
Connection scheme CHS1 (Without illumination)



# Technical Data

Connection assignment			
PIN-number	Wire color	function	
1	brown BN	Vin = 5 VDC28 VDC	
2	black BK	GND	
3	white WT	Out	

# Connection scheme CHS2 and CHS3 (With illumination)



Connection assignment			
PIN-number	Wire color	function	
1	brown BN	Vin = 5 VDC28 VDC	
2	black BK	GND	
3	white WT	Out 1	
4	white WT	Out 2	
5	red RD	LED red	
6	green GN	LED green	
7	blue BL	LED blue	

	Rated Current [A]		Output resistance off	Output resistance on	Output type
			[MΩ]	[Ω]	
CHS1	30mA	70 VAC / 100 VDC	>10	<0.15	Open collector (30mA)
CHS2	100mA	42 VAC / 60 VDC	>10	<16	OptoMOS Relay (100mA, polarity free)
CHS3	2A	40 VAC / 40 VDC	>1000	<10	MOS FET (2A, polarity free)

# Illumination area

Operating Data	Forward Voltage	Nominal LED current
LED red	2.1 V	20 mA
LED green	3.0 V	20 mA
LED blue	3.1 V	20 mA
PWM frequency LED: max. 100Hz		
Power consumption without lighting: < 1mA	(Output contact open)	
Power consumption without lighting: < 6mA	(Output contact closed)	



\* Please note that only the configuration below are available by default. Other configurations on request

Order number	Туре	Configuration code
3-132-513	CHS 1	CHS-30-MONOA03C0-0000000000-0000P-G020
3-132-515	CHS 2	CHS-30-MONOA10C0-AIRGB00RC0-P4BKP-G020
3-132-516	CHS 3	CHS-30-MONO02AF0-AIRGB00RF0-P4BKP-G020

3-132-516	CHS 3	CHS-30-	MO
Dimensions LxBx	H [mm]	<b>Q</b>	1
CHS 1	=	30 x 30 x 5.35	
CHS 2	=	30 x 30 x 10.7	8
CHS 3	=	30 x 30 x 12.4	
Switching type		Q <sub>3</sub>	2
Push button	=	MO	
		0	
Switch function		<b>Q</b>	3
Normally open	=	NO	
Rated current		Q	4
2A	=	02A	-
100mA	=	A10	
30mA	=	A03	
0011111		7.00	
Terminal switch		Q	5
Flexible wires	=	F0	
Connector integrated	d =	C0	
Illumination type		<b>Q</b>	6
Area illumination	=	AI	
No illumination	=	00	
Illumination color		Q	7
Multicolor	=	RGB	
None	=	000	
Supply voltage illumi	ination	Q <sub>3</sub>	8
w/o resistor	=	00R	
None	=	000	
<b>—</b>		0	-
Terminal illumination		<b>Q</b>	9
Flexible wires	= =	F0	
Connector integrated None	d = =	C0 00	
None	_	00	

Housing material		Q <sub>a</sub>	10
Lexan Resin EXL9330	=	P4	
Housing color		Q,	11
Black	=	BK	
None	=	00	
Mounting		Q <sub>a</sub>	12
Adhesive	=	Р	
Front panel material		Q <sub></sub>	13
Float glass	=	G0	
-			
Front panel thicknes	s	Q	14
2mm	=	20	

# **All Variants**

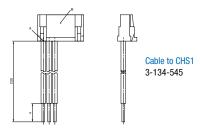
Designation	Rated Current [A]	Illumination	Switching Voltage	Config. Code	Order Number
CHS1	30mA	non-illuminated	70 VAC / 100 VDC	CHS-30-MONOA03C0-0000000000-0000P-G020	3-132-513
CHS2	100mA	Backlighted	42 VAC / 60 VDC	CHS-30-MONOA10C0-AIRGB00RC0-P4BKP-G020	3-132-515
CHS3	2A	Backlighted	40 VAC / 40 VDC	CHS-30-MON002AF0-AIRGB00RF0-P4BKP-G020	3-132-516

Availability for all products can be searched real-time:https://www.schurter.com/en/Stock-Check/Stock-Check-SCHURTER

Packaging	unit		-
-----------	------	--	---

#### **Accessories**

## Description





**Switches**